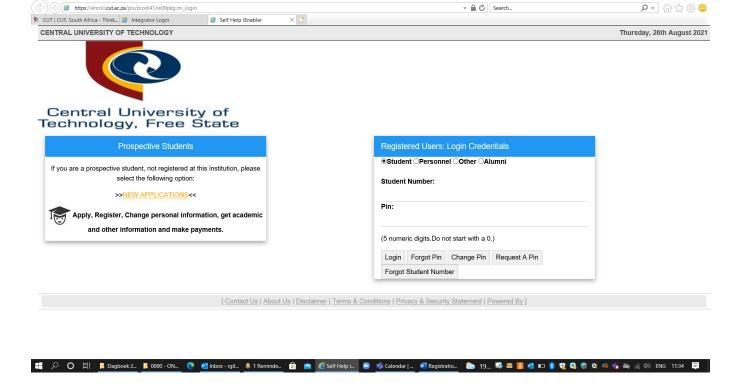
RESIDENCE ONLINE REGISTRATION GUIDE 2022

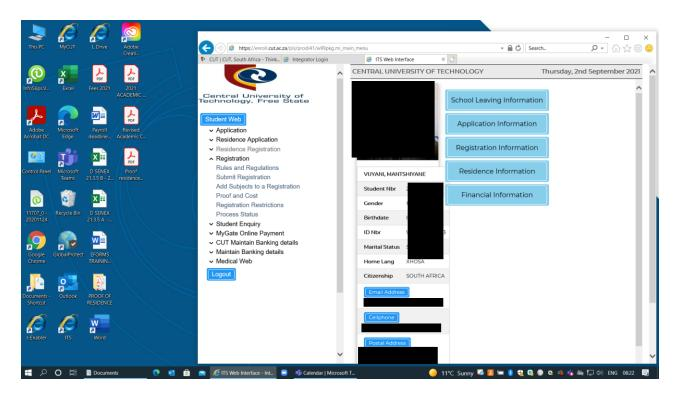
Go to the link below to register for residence – only after your academic registration:

https://enroll.cut.ac.za/pls/prodi41/gen.gw1pkg.gw1startup?x_processcode=ITS_OAP_or go to Online registration on CUT website: https://www.cut.ac.za/enrolement-process Click on "Online registration"



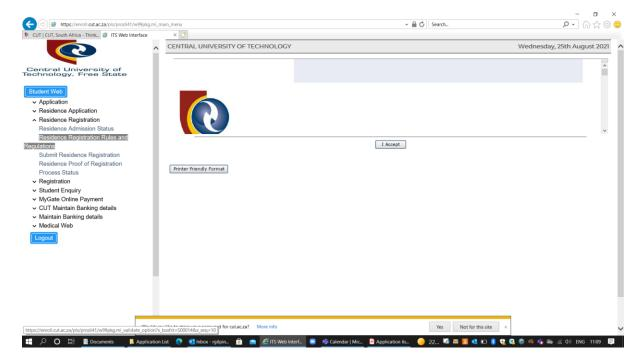
→ 🗎 🖒 Search...

Add your student number and pin. The following screen will appear



Click left on Residence Registration then Registration Rules and Regulations.

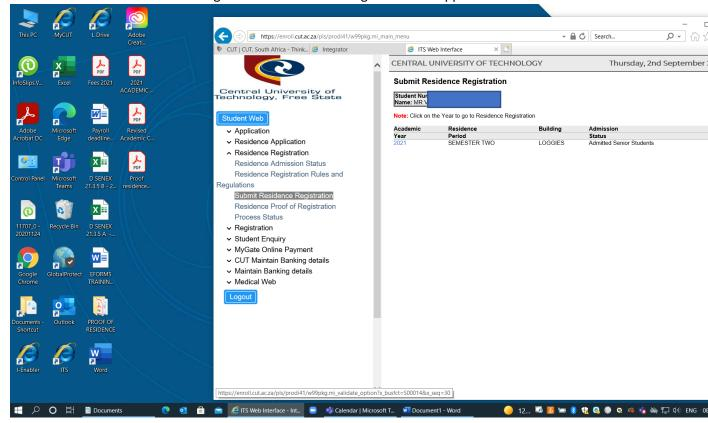
The following screen will appear.



Click on the "Accept" button.

If no accept button appear, continue to the next step.

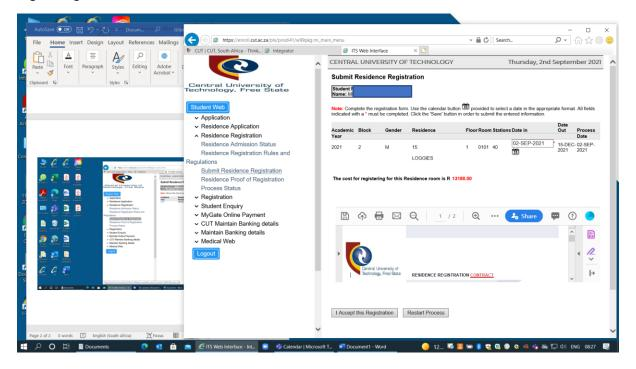
Click left on "Submit Residence Registration". The following screen will appear.



Click on 2021 in blue. The following screen will appear.

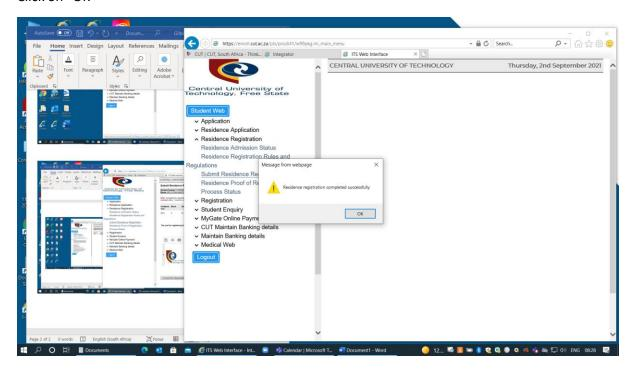
Then click on "I Accept Res Registration"

If you got a message to pay the minimum fee before registration, pay the amount of R3 400-00 and register again.

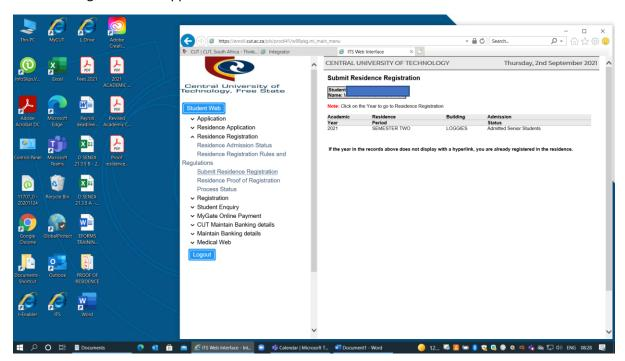


After you click on "I Accept" the following screen will appear.

Click on "OK"

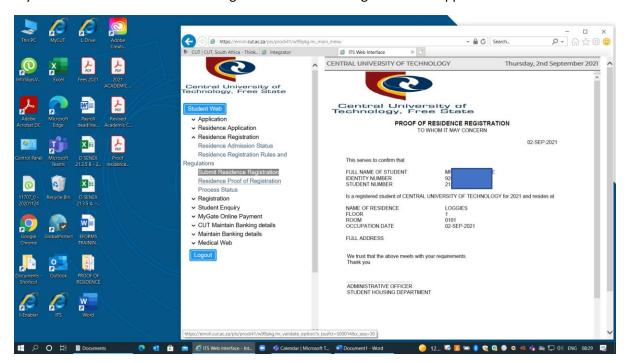


The following screen will appear

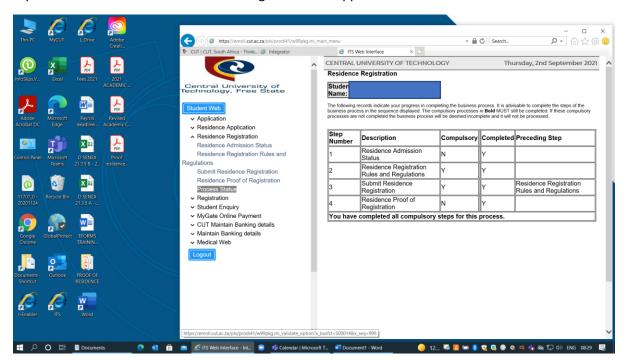


PROVIDE YOUR PROOF OF REGISTRATION AT THE RESIDENCE ON ARRIVAL. HARD COPY OR EMAIL NOTIFICATION.

If you click on Residence Proof of Registration the following screen will appear.



If you click on Process Status the following screen will appear.



YOU ARE NOW DONE WITH YOUR RESIDENCE REGISTRATION.

THANK YOU